

Leveraging Technology for the benefit of Mumbai Citizens

INFORMATION ABOUT MUMBAI CITY

- (1) The geographical area of Mumbai City is 438 sq.km.
- (2) Total road lenth of the city is 1,941 km.
- (3) The population of Mumbai city is than 1.24 cr. (As per census 2011)
- (4) The floating population of the city is 30 lakhs.
- (5) The number of vehicles in Mumbai 28,02,174
- (6) In the RTO offices of the Mumbai daily 550 nos. of vehicles are registered.
- (7) The floating vehicular population of the city is 3 lakhs.

TRAFFIC ACCIDENTS REPORT YEAR-2012 TO 2016

	FATAI		SERIO	OUS	SLIG	HT		
YEAR	ACCIDENTS	KILLED	ACCIDENT	INJURED	ACCIDENT	INJURED	MINOR	TOTAL
2012	471	488	1870	2141	2144	2402	20107	24592
2013	574	595	1767	2111	1794	2128	19459	23594
2014	574	598	1690	1989	1602	1915	18733	22599
2015	586	611	2034	2482	1213	1547	19635	23468
2016	479	510	2069	2534	723	998	78	3349

	TRAFFIC CONTROL BRANCH, MUMBAI. BROAD DETAILS OF CASES UNDER SPECIFIC VIOLATIONS YEAR-2011 TO 2016(Till FEBRUARY)									
OFFENCE / YEAR	2012		2013		2014		2015		2016	
	CASES	FINE in Rs.	CASES	FINE in Rs.	CASES	FINE in Rs.	CASES	FINE in Rs.	CASES	FINE in Rs.
TOTAL	1517783	166070650	2048604	210546450	2100342	218631850	1854192	212195950	1729322	230033680

Importance of good crash data:

- Crash data can be used for action planning, monitoring and evaluation.
- Identify risk groups/places/times for intervention focus.
- Target media campaigns.
- Focus road design/infrastructure priorities (black spots and road user types).
- Target enforcement activities.

Objectiv

<u>e</u>

 With the objective of improving the crash data collection methodologies and efficient crash data analysis, in Mumbai, Mumbai Traffic Police, have initiated a systematic program trying to incorporate international best practices.

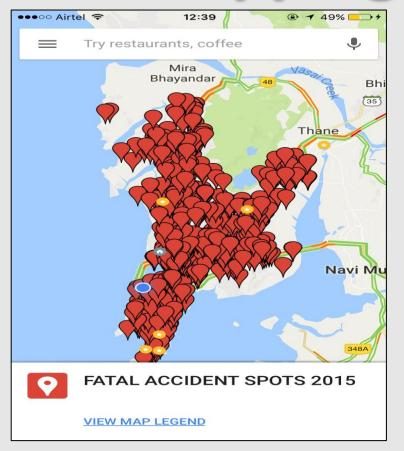
Work Done on crash data analysis

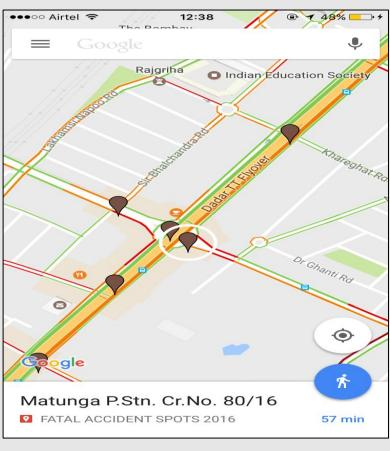
• As a continuing process MTP have partnered with Bloomberg Philanthropies Initiative for Global Road Safety (BIGRS) to improvise the crash analysis.

Work done:

- Simple data entry platform drafted for fatal crash report summaries
- Data from summary data sheets entered for fatal crashes, 2015 & 2016.
- Preliminary data review and analysis completed.
- Mapping of accident spots for all the fatal crashes in 2015 is completed.
- New MoRTH form reviewed and based on it a new one page crash data collection form is prepared, which is currently undergoing final review.

Mapping of Fatal Accident Spots







Black Spots:

2015	2016
31	19

CCTV Challan

Speed Camera Challan

E-Challan (Cashless)

Ultra Modern Hydraulic Towing Van System

Online NOC Application

Alcobooths

Breath Analyser

VMS
(Variable Messaging System)



MTProm

MTPalacien


MTPecs

MTPeall

MTPline

CCTV e-Challan

Violations Captured using CCTV








Speed Camera Challan

Violations Captured through Speed Camera



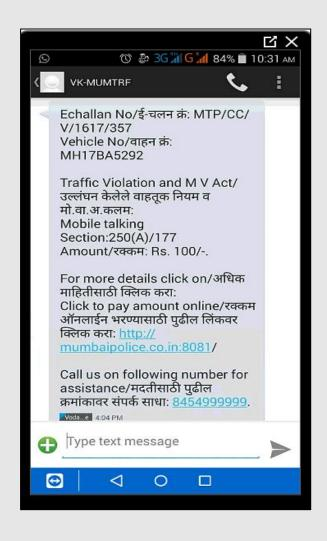


Digital Challans generated



	Violation Registration Form				
Vehicle No	MH01BK0232	View Detail			
Select Offense(s)	☐ Triple Seat ☐ Without Helmet ☐ Mobile talking ☑ signal violation ☐ Over Speed ☐ Without Seat				
Image(s)/Video(s)	Remove file Remove file				
CCTV Location	Mumbai Centeral				
Date					
Remarks	Stop Line crossed				
	Register Cano	el			

SMS sent to violators' mobile phones





E-Challan





Fine Collection simplified



Payment Portal



MTP Mobile App



Cash Point



Cash @ Traffic Division



Debit/Credit Card

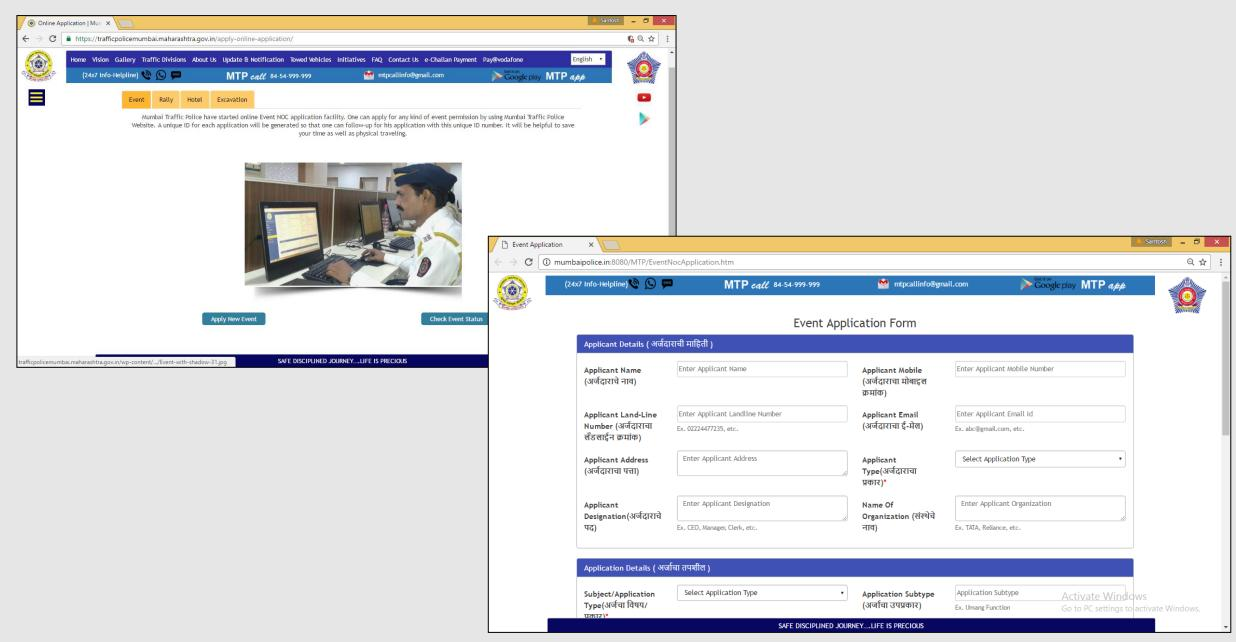
Ultra Modern Hydraulic Towing Van System







Online NOC Application



Alcobooths







Breath Analyser



Serial No.: 91800265 Record No.: 00026 Date: 2016-08-24 Blank: 0.0mg/100mL Last Calibration Date: 2016-08-09

Test Time: 12:16:39 Test Mode: Auto Alcohol Content: 0.0mg/100ml.

Driver Name

Vehicle Number

Licence Number

Police Name DD

Badge Number SD

GPS:

Latitude: Longitude:


Signature:





VMS (Variable Messaging System)



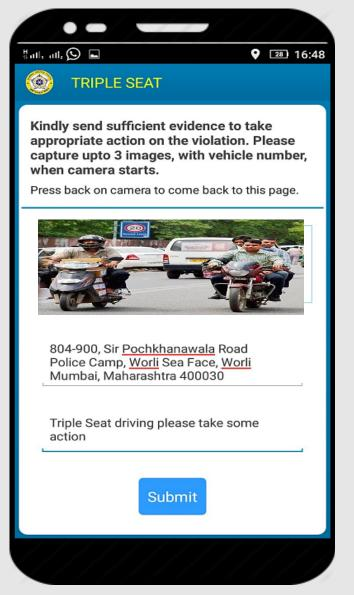




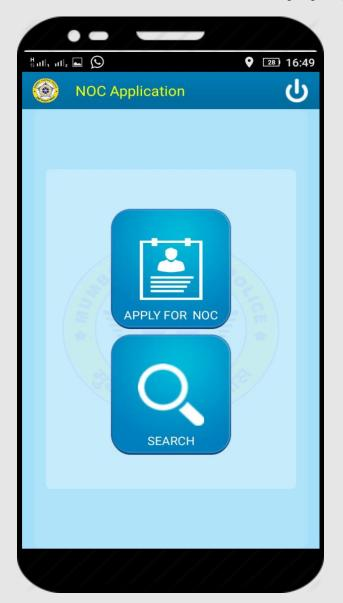
Report Traffic Violations



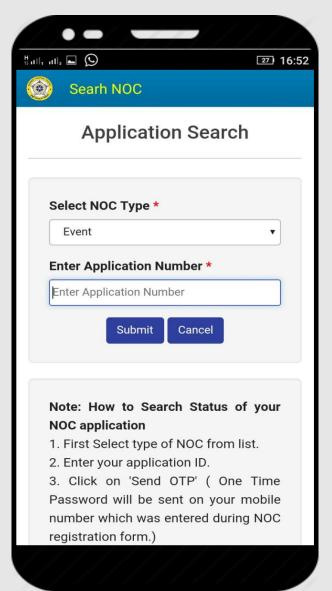




Apply for; Track & Update NOCs





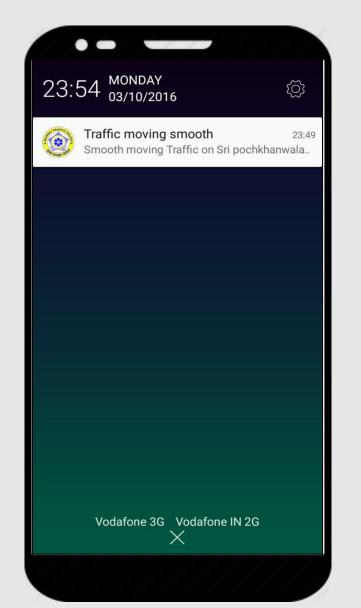


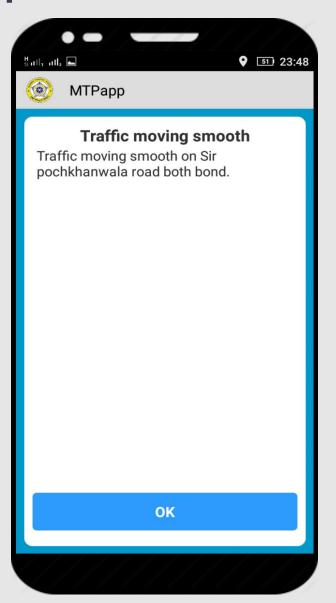
Citizens can Report Incidents



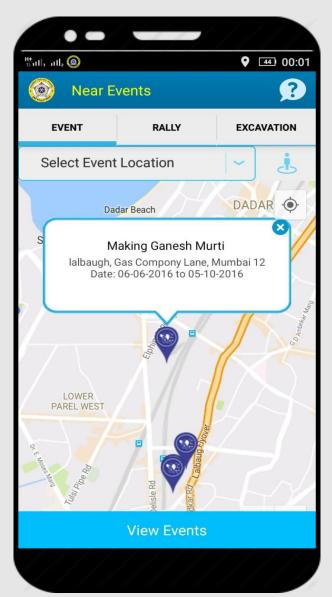


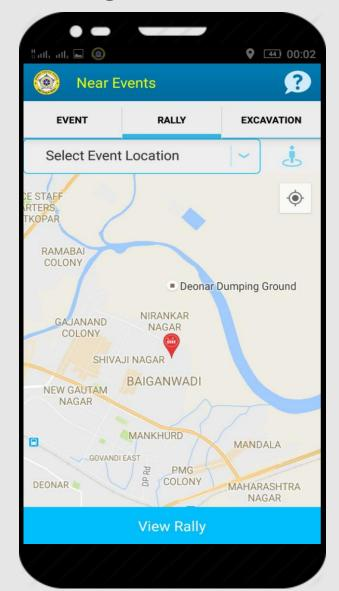
Real-time Traffic updates & Alerts

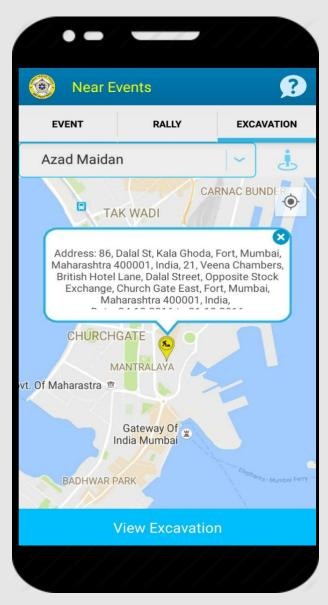




Event, Rally & Excavation Info

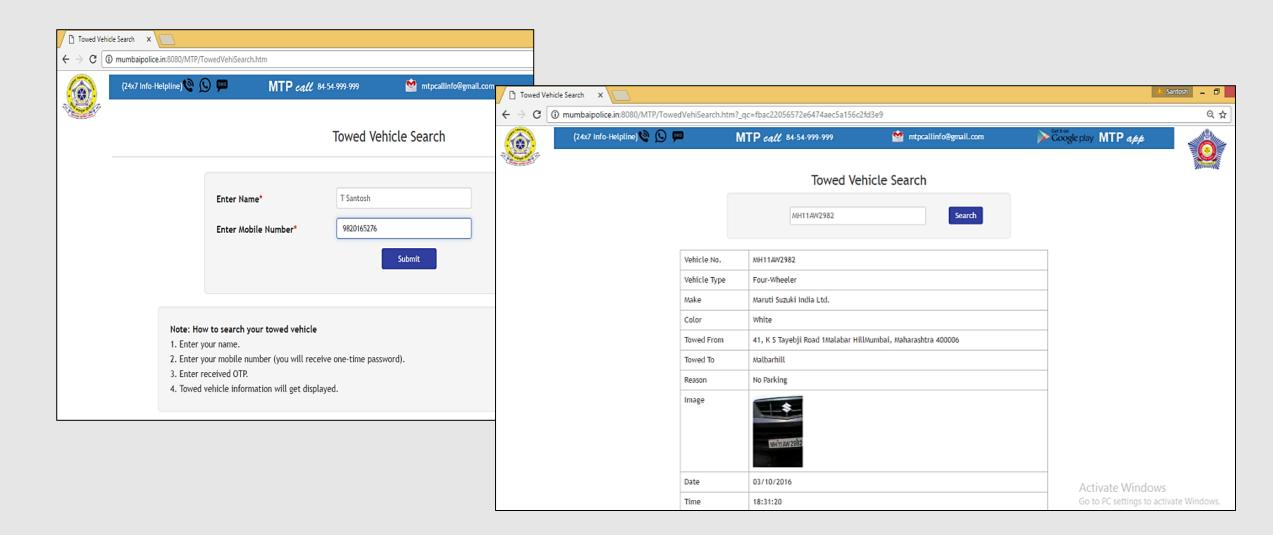








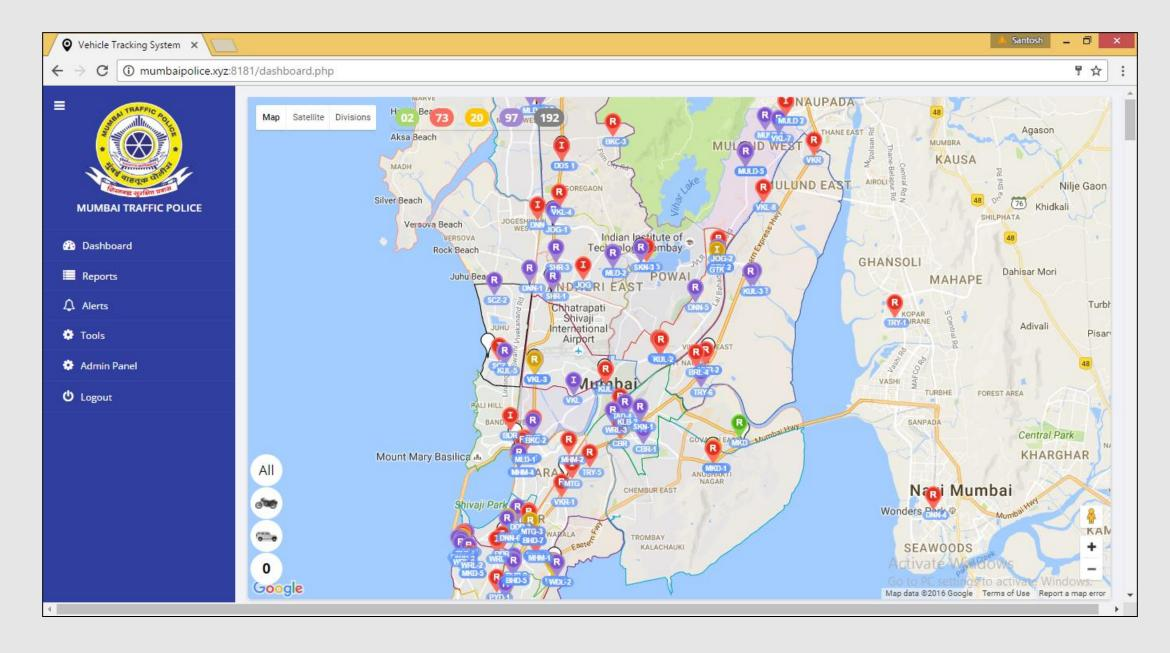
Check Towed Vehicle Status Online





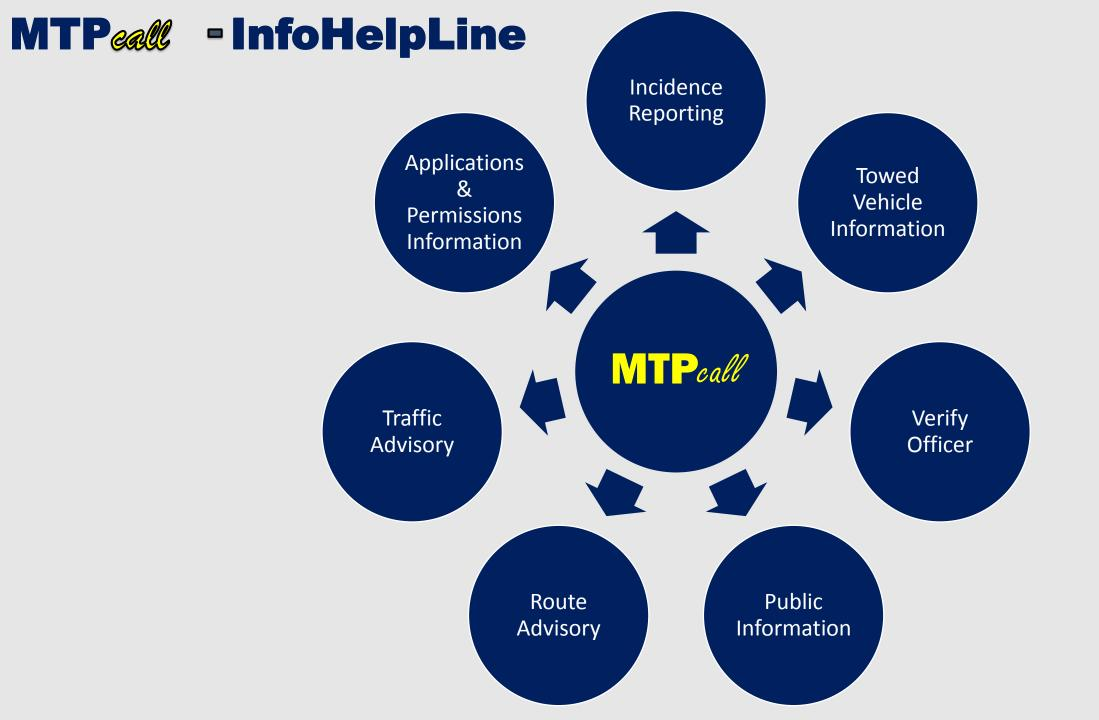

















Mumbai Traffic Police - Targets

- 1) Red Light Violation Detection System
- 2) Emergency Lane
- 3) Variable Messaging System
- 4) G.P.S. Clamps
- 5) Online Street Parking System
- 6) Vehicle Counting System
- 7) Shoulder Cameras
- 8) Advanced P.A. System for Junctions



THANK YOU.